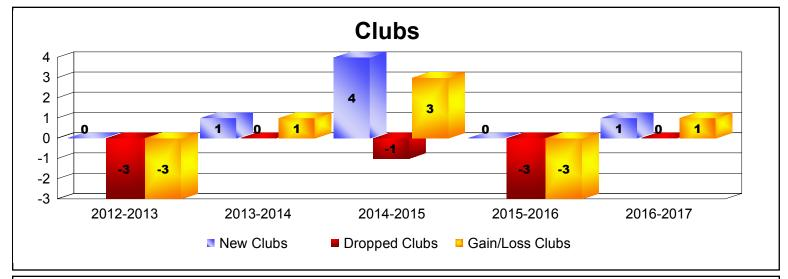
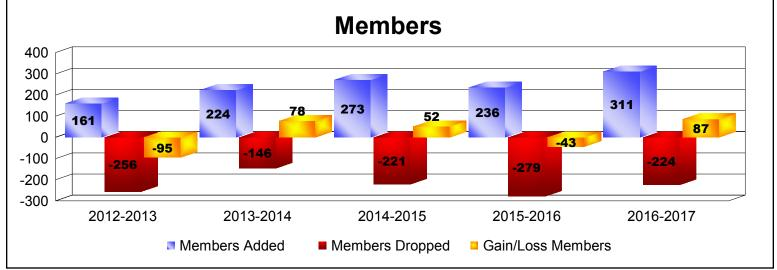
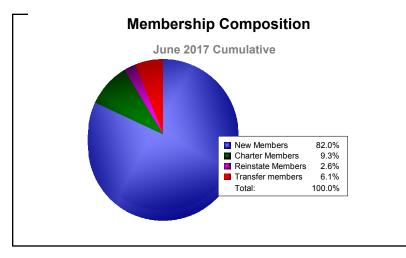
District 21 C

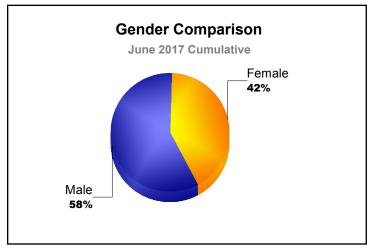
As of June 2017 Cumulative

Year	New Clubs	Dropped Clubs	Gain/ Loss Clubs	New Members	Charter Members	Reinstate Members	Transfer Members	Total Member Added	Total Members Dropped	Gain/ Loss Members
2012-2013	0	-3	-3	128	2	18	13	161	-256	-95
2013-2014	1	0	1	155	33	24	12	224	-146	78
2014-2015	4	-1	3	137	110	12	14	273	-221	52
2015-2016	0	-3	-3	179	22	21	14	236	-279	-43
2016-2017	1	0	1	255	29	8	19	311	-224	87
Average	1	-1	0	171	39	17	14	241	-225	16









MBR0065 Page 1 of 1 7/21/2017 12:48:36PM